

# NEONATAL IMAGING

## **AMX**<sup>®</sup> Navigate

**MOBILE X-RAY FOR YOUR PEDIATRIC IMAGING NEEDS** EXTRAORDINARY RESOLUTION, FINE DETAILS AT LOW DOSE

gehealthcare.com



## Children are at increased risk of radiation during their lifetime

Children exposed to radiation are susceptible to increased risk of radiation during their lifetime as compared to adults. In fact, for some radiation-induced cancers, children are more vulnerable than adults. Recent reviews report that (in general) children might be two or three times more sensitive to radiation than adults.<sup>2</sup>

**2-3** Children may be **two to three times**<sup>1</sup> more sensitive to X-ray radiation than adults

### The balance between quality and dose

AMX Navigate provides seamless support for carefully controlled neonatal environments. Its small tube design can easily be positioned and its nimble, quiet (50-60 dBa) operation helps to minimize disruptions.

## MOBILITY & EXAM PREP

Quiet Drive – Minimal noise

Small and quiet tubehead

Small footprint and easy manueverability

Free Motion telescoping column

**QuickCharge**: "On the go" FlashPad HD charging

**RFID Badge Swipe** 

**Barcode reader**: Patient identification

#### IMAGE ACQUISITION

**2 FlashPad<sup>™</sup> HD Detectors** Large (14" x 17") Small (10" x 12")

10" x 12" Pediatric detector for incubator

**More pediatric protocols**: Various patient sizes

**QuickConnect**: Adaptive Wireless Connectivity (802.11)

**QuickShare**: In-bin registration and easy sharing

Auto Protocol Assist Automatically assigns protocol to exam

#### IMAGE PROCESSING

Helix<sup>™</sup> Advanced Image Processing with AIBC

**QuickEnhance**: 1-touch image processing

21.5" Monitor with glare reduction

**IMAGE** 

**REVIEW** 

Radiation Dose Structured Reporting (RDSR)

**Repeat-Reject Analysis** 

X-ray Quality App (XQA)

#### EXAM CLOSE

PACS export

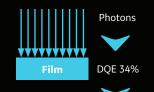
**Dose reporting**: DICOM<sup>®</sup> Export


HIS RIS Link: Browser access to RIS/PACS

Zero-Click Exam

### Detector with higher resolution and DQE means better detectability of features and more efficient use of X-ray

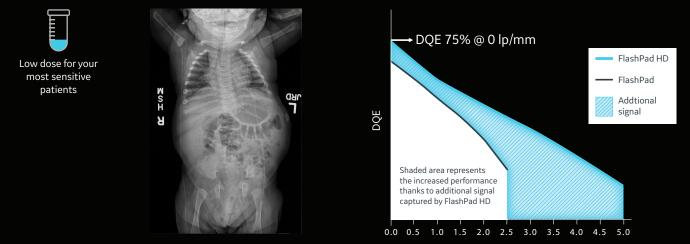









### **Exceptional dose efficiency for your tiniest patients**



Frequency (lp/mm)



## More pediatric protocols

The new AMX Navigate offers five pediatric protocols according to the size of the patient. When a patient is selected from the worklist, the system automatically recognizes the type of exam and displays the appropriate protocol.

Based on the protocol selected, the kVp and mAs is automatically adjusted. Use the appropriate pediatric protocols to avoid over exposure.

- Pediatric Extra Small
- Adult Extra Small
- Pediatric Small
- Adult Small
- Pediatric Medium
- Pediatric Large
- Pediatric Extra Large
- Adult Medium
- Adult Large
- Adult Extra Large

We encourage you to work with your Radiologist and Physicist to determine the lowest possible dose for the desired image quality.

Customizable design



Pediatric protocols can be adjusted to five different pediatric patient sizes

#### Benefits

- One step exam set-up
- Potential to reduce errors
- Decreases exam set-up time
- Streamlines patient throughput





## Small footprint and low noise

### An agile system for swift rounds

Hospital corridors can be crowded places, full of people and equipment. Whether you are traveling from one department to another or one room to another, you need equipment that matches your pace.

Designed with hospital rounds in mind, AMX Navigate is easy to maneuver. Its small footprint allows you to fit in the tightest spaces. And automatic charging algorithms allow it to recharge at any charge level and at any time, even during exposures. This ensures the long battery life you need to make it through your entire round without interruptions.

When we first introduced our AMX mobile X-ray systems,

This latest system improves on that reliability with additional features and services. InSite<sup>™</sup> gives you on-the-spot access to our service professionals with predictive service support and remote application assistance. Optional web-based solutions, such as Edison Applied Intelligence featuring the X-ray Quality Application, make it easier to manage your X-ray investment. We also made it easier to upgrade your current system to the latest technology with our in-field upgrade program. Together, these features and services make AMX Navigate a reliable, long-lasting investment that lives up to the AMX name.



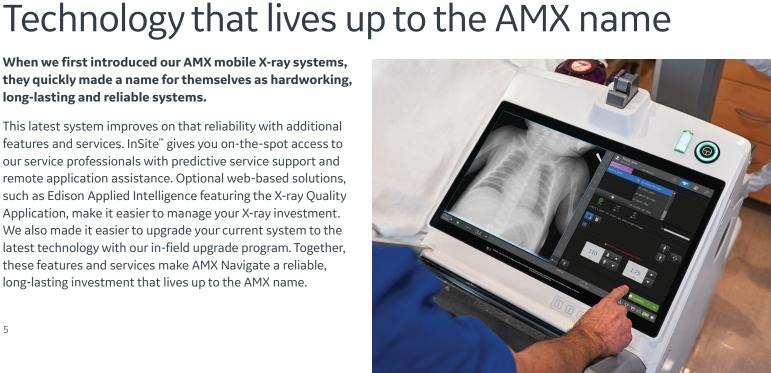
Maneuverable positioning

long-lasting and reliable systems.



Normal conversation

Quiet 50 to 60 dBa operation makes AMX Navigate low noise and helps minimize disruptions for patients in the NICU



#### **References:**

- 1. World Health Organization (WHO, Communicating Radiation Risks in Pediatric Imaging. 2016 | (UNSCEAR, 2000; UNSCEAR, 2010).
- 2. ICRP, 2012; UNSCEAR, 2013.



© 2022 General Electric Company.

GE Healthcare reserves the right to make changes in specifications and features shown herein, or discontinue the product described at any time without notice or obligation. Contact your GE Healthcare representative for the most current information. GE, the GE Monogram, AMX, Helix, FlashPad and InSite are trademarks of General Electric Company. GE Healthcare, a division of General Electric Company. GE Medical Systems, Inc., doing business as GE Healthcare. DICOM is a trademark of National Electrical Manufacturers Association. All other third party trademarks are the property of their respective owners.

June 2022 JB83505XX